# ALDRIDGE S-LED Series



Energy Saving Lighting for Tunnels, Underpass, Railway Stations, Adverse Locations & Food Processing Plants

## Introducing the S-LED

Introducing the the S-LED and S2-LED the next generation of high level, energy efficient and resilient luminaires for public areas where hygiene and safety is a priority.

The S-LED ideally suited to Pedestrian and Vehicle Underpasses, Railway Stations, Bus Shelters, Transport Hubs, Police Stations and areas of low visibility.

The S-LED facilitates safe movement of vehicles, pedestrians and cyclists, allowing clear identification of objects and people, making it a suitable luminaire for areas prone to crime and vandalism.













## Introducing the S2-LED in Stainless Steel

The S2-LED energy efficient luminaire is designed for areas where hygiene and sanitation is a priority.

The S2-LED produces adequate natural light needed for the inspection of cleanliness, whilst the stainless steel housing is easily sanitized. Making this light suitable for the food industry; dairies, brewing, canning and bottling plants, poultry farms, frozen foods, and warehousing as well as chemical and biohazard environments.













## APPLICATIONS

- Tunnels
- Underpasses
- Pedestrian Underpasses
- Rail Stations
- Transport Hubs
- Police Stations
- Adverse Locations

## S-LED

The S-LED is an Energy Efficient, Tunnel and Underpass Lighting Luminaire. Suitable for pedestrian and vehicle underpass, railway stations, transport hub, police stations and adverse locations that are subject to vandalism



## S-LED Dimensions





#### Features

- Suitable for pedestrian and vehicle underpass, railway stations, transport hub, police stations and adverse locations that are subject to vandalism
- Designed to comply with stringent AS/NZ standards
- High performance LED & Optics to meet AS/NZ standards
- Integrated thermal management
- Removable driver and LED module
- End to end mounting
- Smart City compatible TST
- 10 year warranty

#### **Technical Data**

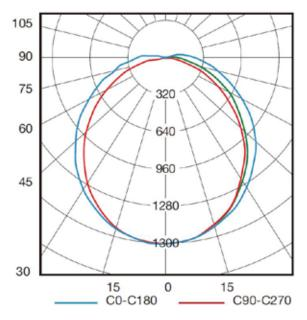
- **Body:** Formed Aluminium Marine Grade
- **Optics:** T2 T3 T5
- Wattage: 20 30 40 60 Watts
- Finishing: Powder Coat (Grey Standard)
- Fixing: Ceiling or Wall
- Mounting: 3 6 Metres
- IP rating: IP65
- IK rating: IK10
- Voltage: 230VAC 50/60Hz
- Power Factor: >0.9

## \_\_\_\_\_\_**\**\_H

#### Options

- Flat diffuser IK10: (Aero)
- Fuse Terminal Block: (FTB)
- Surge Protection Device: (SPD 10KVA, 20KVA)
- Class II: (DB Double Insulated)
- Colour: Black (BL), White (WH), Grey (GR Standard)
- CCT: 3000K, 4000K (Standard), 5000k
- Controller: RS485 compatible lamp driver: (TST:LCU12R)
- **TST compatible:** (TST:SCU02)

#### Photometric Design Data



#### Specification S-LED

PRODUCT CODE	SLED.20W	SLED.30W	SLED.40W	SLED.60W
Dimensions L x W x H mm	1255 x 150 x 90			
System Wattage (watts)	20	30	40	60
Input Voltage (V)	230	230	230	230
CCT (K)	4000	4000	4000	4000
CRI	Ra>80	Ra>80	Ra>80	Ra>80
IP Protection	IP65	IP65	IP65	IP65
IK Protection	IK10	IK10	IK10	IK10
Weight (Kg) - max.	8.8	8.8	8.8	8.8

## APPLICATIONS

- Manufacturing Plants
- Warehouses
- Depots

- Workshop Areas
- Chemical Plants
- Food Processing Plants
- Canned & Bottled Goods
- Frozen Foods
- Bottling, Brewing & Distilling
- Oil & Fat Processing
- Bakeries
- Dairies

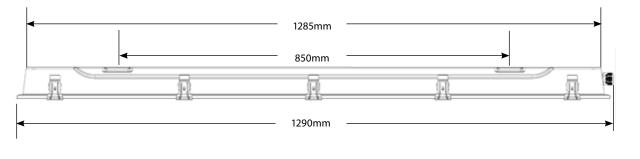
## S2-LED

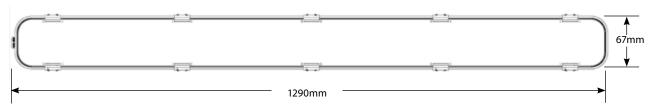
## **Stainless Steel Luminaire**

The S2-LED is an Energy Efficient, Vandal Resistant, Luminaire with high luminous efficiency. The stainless steel housing is also suitable for use in areas where cleanliness is a priority.



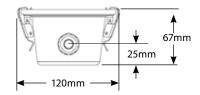
## S2-LED Dimensions





## Technical Data

- Housing: Stainless steel
- Diffuser: Tempered Glass or PC Opal Diffuser -
- 90°, 120° Beam
- **Beam Angle:** 90° 120°
- **Wattage:** 30 60 Watts
- Finishing: Stainless Steel
- Fixing: Ceiling or Wall
- **CCT:** 2700 ~ 6500K (ANSI C78.377)
- IP rating: IP65
- IK rating:
- Input Voltage: AC 220-240V, 50Hz



#### Features

- Vandal Resistant IK10 Rated
- Over 70% Energy Savings Compared to Conventional Batens
- 5 Years Warranty

## Specification S2-LED Stainless Steel Luminaire

IK10

S2LED.30W-1200	S2LED.60W-1200	
30W	60W	
AC 220 - 240V, 50Hz140W		
Easy and quick to install under ceiling or on surface		
Stainless steel housing and tempered glass diffuser		
2700 - 6500K (ANSI C78.377)		
>80		
PF>0.9		
90° 120°		
IP65		
5 years		
-40°C ~ 55°		
1280 x 110 x 65mm		
3.6		
	30W AC 220 - 24 Easy and quick to instal Stainless steel housing 2700 - 6500 P 90 5 -40	

## ALDRIDGE

## Aldridge Traffic Systems Pty Ltd

Unit 38, 38-46 South Street Rydalmere NSW 2116 www.trafficltd.com.au

### NSW

P: +61 2 9736 3677 F: +61 2 9736 3391 e: info@trafficltd.com.au

## NT

P: +61 8 8947 0733 F: +61 8 8947 0713 e: info@trafficltd.com.au

## QLD

P: +61 7 3184 2000 F: +61 7 3266 2244 e: info@trafficltd.com.au

## VIC

P: +61 3 9430 0222 F: +61 3 9430 0244 e: info@trafficltd.com.au

## ACT

P: +61 2 6299 7922 F: +61 2 6299 7977 e: info@trafficltd.com.au

## TAS

P: +61 3 6273 1177 F: +61 3 6273 1759 e: info@trafficltd.com.au <mark>SA</mark> P: +61 8 8362 2385

e: info@trafficltd.com.au

## WA

P: +61 8 9248 1002 F: +61 8 9209 2288 e: info@trafficltd.com.au

## UNITED KINGDOM

P: +44 (0) 1159 223 797 F: +44 (0) 1159 223 836 e: info@aldridgetraffic.co.uk





